GLS-ODT-C-CN

Dual-Technology Occupancy Sensor with Cresnet®, 2000 sq ft

- > Ceiling-mount occupancy sensor
- > Dual-technology motion detection
- > 360 degree coverage pattern
- > 2,000 sq ft coverage area
- > Discreet, low-profile appearance
- > Extremely accurate and reliable sensing
- > Fully digital circuitry for low cost and high reliability
- > Built-in ambient light recognition
- > External photosensor input
- > Control system communications the Cresnet® network
- > Grace Occupany feature

The Crestron® GLS-ODT-C-CN sensor features accurate, dual-technology occupancy detection in a large room or space and delivers a powerful and cost-effective solution for reducing energy consumption and enhancing the functionality of lighting and environmental systems. The GLS-ODT-C-CN is a low-profile, ceiling-mounted occupancy sensor designed for areas up to 2,000 square feet, making it great for use in large spaces such as auditoriums, warehouses, and building lobbies. Reliable Cresnet® wired communications directly connects the sensor to a Crestron control system for integrated control of lighting, climate, and other devices in the room.

Dual-Technology Occupancy Sensing

Achieving consistent and dependable occupancy sensing is accomplished using a combination of ultrasonic and passive infrared (PIR) sensing technologies. Ultrasonic motion detection is highly sensitive to small movements over a large area, while passive infrared sensing ensures superior immunity to false triggers from vibrations, inanimate objects, or movement in an adjacent corridor. Ultrasonic motion detection can be turned on for Side A, Side B, or both sides of the occupancy sensor to avoid false occupancy readings when the sensor is facing a hallway or doorway. The GLS-ODT-C-CN provides independent sensitivity adjustment for each sensor type for optimum performance in any space.

Walk-Through Mode

This sensor detects momentary occupancy and automatically turns the lights off after 90 seconds with the built-in Walk-Through feature, reducing unnecessary energy consumption.

Grace Occupancy Feature

When the lights turn off in a room programmed to vacancy only mode, a 15-second grace period starts during which the room lights can be turned on again by simply waving a hand to trigger the sensor.

Ambient Light Recognition

A built-in photosensor detects the amount of ambient light in the room. When enabled, the photosensor can override the occupancy sensor's signal to turn on the lights if the ambient light level is above a set threshold, preventing lights from turning on when there is sufficient daylight in the room and also performing daylight harvesting and dimming when appropriate. Programming logic must be included to utilize this override feature.



Versatile Installation

The GLS-ODT-C-CN achieves a discreet, nearly hidden appearance when installed on a typical drywall or droptile ceiling. Hardware is included for fast and simple mounting in a standard 4-inch octagon box or in a hole created with the help of the provided cutout template. The sensor includes a built-in Cresnet connection for data and power and an input for an optional external photosensor. For easy wiring, the 5-pin Cresnet connector is detachable.

Cresnet

The GLS-ODT-C-CN uses the dependable Cresnet wired network for communication between devices. Cresnet provides a simple solution for configuring and wiring keypads and sensors as part of any complete Crestron system. Cresnet is the communications backbone for Crestron lighting dimmers, keypads, shades, thermostats, and many other devices. This flexible 4-wire bus provides data communications and 24 Volts DC power for all of the devices on the Cresnet network.

IR Remote

A variety of parameters can be set for the GLS-ODT-C-CN by using the GLS-REMOTE-ODT/OIR remote (sold separately). This IR remote eliminates the need for a ladder when commissioning or setting up any system. The installer can simply stand underneath the sensor and use the remote to complete setup functions and fine-tune the sensor's settings after installation. The remote provides all of the following funtionality:

- Adjusts the sensitivity for vacancy and occupancy states separately
- · Enables or disables Walk-Through mode
- · Changes settings for Timeout feature
- Turns LEDs ON/OFF during normal operation
- · Sets or changes the Cresnet ID
- · Uses Force Vacancy or Factory Reset



GLS-ODT-C-CN

Dual-Technology Occupancy Sensor with Cresnet®, 2000 sq ft

SPECIFICATIONS

Sensing

Sensor Technology: Passive infrared and ultrasonic (40 kHz)

Ambient Light Recognition: Built-in photosensor (0-1000 lux)

Coverage Area: 2,000 sq ft Coverage Pattern: 360 degrees

LED Indicators

IR: (1) Red LED, indicates PIR detection

Ultrasonic: (1) Green LED, indicates ultrasonic detection

Controls

(1) Pushbutton located behind the front cover for testing the unit

IR Remote (Sold Separately)

Parameters and Settings Available Via IR Remote:

- Separate occupancy and vacancy sensitivity settings
- Timeout (30s, 2m, 5m, 10m, 15m, 30m)
- Walk-Through mode "Short Timeout" (Enable/Disable)
- LEDs (Enable/Disable)
- PIR sensitivity (High, Med, Low, OFF), with the option to set separate occupancy and vacancy settings
- US sensitivity (High, Med, Low, OFF), with the option to set separate occupancy and vacancy settings
- US detection (Side A only, Side B only, Both)
- · ID of sensor
- Factory Reset
- Force Vacancy
- (4) Custom buttons for future additional features

Connections

EXT: (1) 5-pin 3.5 mm detachable terminal block;

Cresnet® network slave port and external photosensor input

Environmental

Temperature: 32° to 104° F (0° to 40° C) Humidity: 10% to 90% RH (non-condensing)

Power Requirements

Current Consumption: 60 mA at 24 Volts DC

Cresnet Power Usage: 1.5 Watts

Enclosure

Housing: Plastic, white

Mounting: Mounts to a 4" (102 mm) octagon box or ~3-1/2" (88 mm)

diameter hole created by provided cutout template; Includes mounting screws and integral toggle clamps;

A 1-1/2" (38 mm) minimum mounting depth is recommended

Dimensions

Diameter: 4.80 in (122 mm)

Depth: 2.30 in (59 mm) overall, 0.97 in (25 mm) exposed

Weight

5.1 oz (144 g)

Standards & Certifications

UL60730-1, FCC, CE, C-Tick, IC, Plenum Rated, California Title 24 Code

MODELS & ACCESSORIES

Available Models

GLS-ODT-C-CN: Dual-Technology Occupancy Sensor with Cresnet®, 2000 sq ft

Available Accessories

GLS-REMOTE-ODT/OIR: IR Remote for GLS-ODT-C-CN & GLS-OIR-C-CN

GLSA-ODT/OIR-FP-500: Occupancy Sensor Lens, 500 sq ft

CRESNET-NP-TL-B250: Cresnet® Control Cable, non-plenum, teal,

250 ft box

CRESNET-NP-BK-B500: Cresnet® Control Cable, non-plenum, black,

500 ft box

CRESNET-NP-OR-B500: Cresnet® Control Cable, non-plenum, orange,

500 ft box

CRESNET-NP-TL-B500: Cresnet® Control Cable, non-plenum, teal,

500 ft box

CRESNET-NP-TL-SP500: Cresnet® Control Cable, non-plenum, teal,

500 ft spool

CRESNET-NP-TL-SP1000: Cresnet® Control Cable, non-plenum, teal,

1000 ft spool

CRESNET-P-BK-SP500: Cresnet® Control Cable, plenum, black,

500 ft spoo

CRESNET-P-OR-SP500: Cresnet® Control Cable, plenum, orange,

500 ft spool

CRESNET-P-TL-SP500: Cresnet® Control Cable, plenum, teal, 500 ft spool

CRESNET-P-TL-SP1000: Cresnet® Control Cable, plenum, teal,

1000 ft spool

Notes:

This product may be purchased from an authorized Crestron dealer. To find a dealer, please contact the Crestron sales representative for your area. A list of sales representatives is available online at www.crestron.com/salesreps or by calling 800-237-2041.

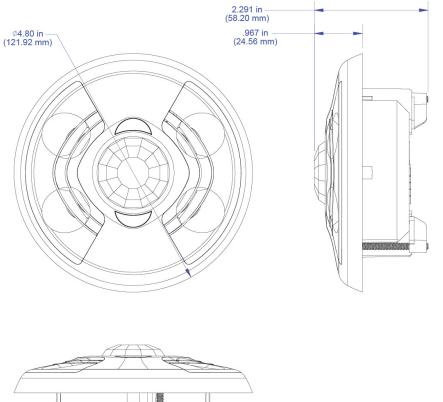
The specific patents that cover Crestron products are listed online at: patents.crestron.com.

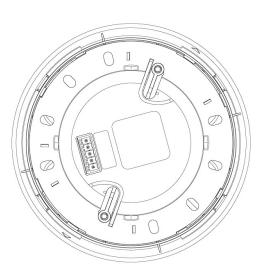
Certain Crestron products contain open source software. For specific information, visit www.crestron.com/opensource.

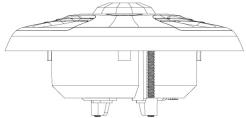
Crestron, the Crestron logo, and Cresnet are either trademarks or registered trademarks of Crestron Electronics, Inc. in the United States and/or other countries. Other trademarks, registered trademarks, and trade names may be used in this document to refer to either the entities claiming the marks and names or their products. Crestron disclaims proprietary interest in the marks and names of others. Crestron is not responsible for errors in typography or photography. Specifications are subject to change without notice. ©2020 Crestron Electronics, Inc.



CAD DRAWING







MODEL: GLS-ODT-C-CN FILE: GLS-ODT-C-CN